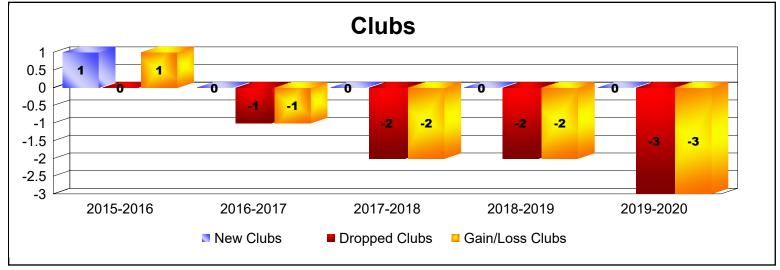
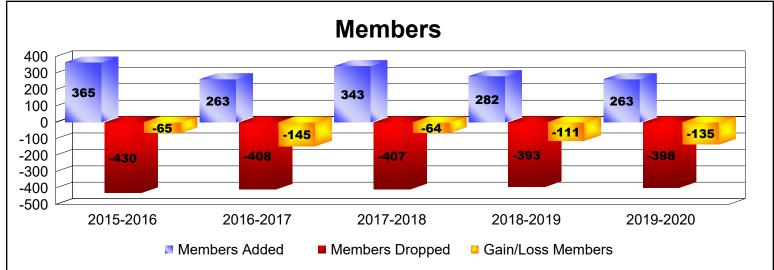
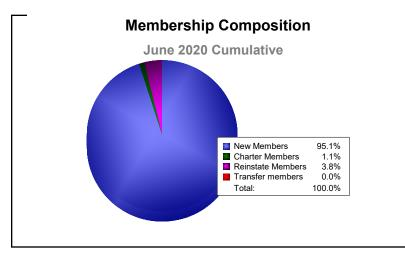
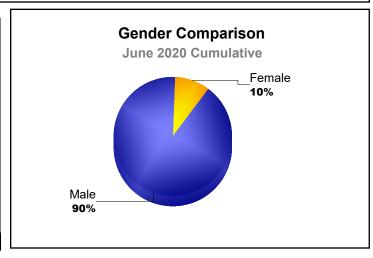
District 355 B3 As of June 2020 Cumulative

Year	New Clubs	Dropped Clubs	Gain/ Loss Clubs	New Members	Charter Members	Reinstate Members	Transfer Members	Total Member Added	Total Members Dropped	Gain/ Loss Members
2015-2016	1	0	1	332	25	8	0	365	-430	-65
2016-2017	0	-1	-1	255	1	7	0	263	-408	-145
2017-2018	0	-2	-2	324	1	15	3	343	-407	-64
2018-2019	0	-2	-2	270	0	10	2	282	-393	-111
2019-2020	0	-3	-3	250	3	10	0	263	-398	-135
Average	0	-2	-1	286	6	10	1	303	-407	-104









MBR0065 Page 1 of 1 7/7/2020 3:43:18AM